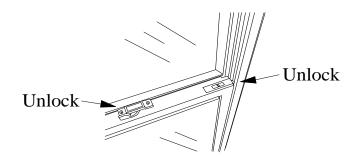


Screen Installation Instructions

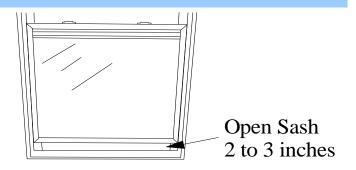
1 Disengage Lock & Tilt Latch

- Unlock the window lock on each side.
- Release the tilt Latch on each side if product has them.



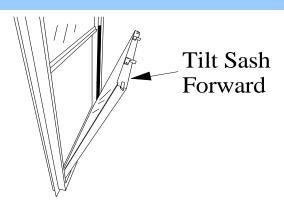
2 Open the Sash

 Open the sash to allow a 2 to 3 inch gap at the bottom



3 Tilt the Sash

• Tilt the top side of the sash out from the window.



4 Tilt the Sash

• Insert the screen into the screen track.

